### Lecture 8

CSE 331 Sep 15, 2023

# If you need it, ask for help



# Register your project groups

### Deadline: Friday, Sep 29, 11:59pm

CSE 331	Syllabus	Piazza	Schedule	Homeworks <del>-</del>	Autolab	Project <del>-</del>	Support P	ages <del>-</del>	Channel	Sample Exams 👻	
Forming groups						Project Ov	Project Overview				
You form groups of size exactly three (3) for the project. Below are the various logis						Group sig	nup form				

- · You have two choices in forming your group:
  - 1. You can form your group on your own: i.e. you can submit the list of EXACTLY three (3) groups members in your group.

#### </> Note

Note that if you pick this option, your group needs to have **exactly THREE (3)** members. In particular, if your group has only two members you cannot submit as a group of size two. If you do not know many people in class, feel free to use piazza to look for the third group member.

Also, if you form a group of size three, please make only one submission per group.

2. You can submit *just your* name, and you will be assigned a random group *among all students who take this second option.* However, **note that if you pick this option you could end up in a group of size** 2. There will be at most two groups of size 2.

#### </> Potential risk

Note that if you pick the option of being assigned a random group, you take on the risk that a assigned group might not "pull their weight." We unfortunately cannot help with such aspects of group dynamics. (Of course if a group member is being abusive, please do let Atri know.) Please note that a group member who does not do much work will get penalized on the individual component of the project grade.

#### Submitting your group composition

Use this Google form Z to submit your group composition (the form will allow you to pick one of the two options above).

• You need to fill in the form for group composition by 11:59pm on Friday, September 30.

#### </> </> Deadline is strict!

rilese331fall22/project/overview.html# he form for group composition by the deadline, then you get a zero for the entire project.

## Your UBIT ID is

xyz if your email ID is xyz@buffalo.edu

### NOT

xyz@buffalo.edu

Your UB person number

# Follow ALL instructions on HW1

#### ! Submit part (a) and (b) separately

You need to submit two (2) PDF files to Autolab: one for part (a) and one for part (b). While you can assume part (a) as a given for part (b), to get credit for part (a) you have to submit your solution for part (a) separately from part (b).

Make sure you submit the correct PDF to the correct submission link on Autolab. If you do not (e.g. if you submit Q1(a) PDF to Q1(b)), then you will lose ALL points.

We recommend that you typeset your solution but we will accept scans of handwritten solution -- you have to make sure that the scan is legible.

#### **!** PDF only please

If Autolab cannot display your file, (irrespective of the reason) then you will get a zero (0) on the entire question.

Autolab might not be able to display files in formats other than PDF (e.g. Word cannot be displayed). Note that Autolab will "accept" your submission even if you submit non-PDF file, so it is YOUR responsibility to make sure you submit in the correct format.

Also the file size has to be at most 3MB.

### **Grading Guidelines**

We will follow the usual grading guidelines for non-programming questions. Here is a high level grading rubric specific to part (a) of this problem:

Proof idea: 10 points.

and here is the high level grading rubric for part (b)

Proof/Algorithm idea: 20 points for

If your answer is yes: the idea behind the algorithm that for any input, computes a pair of stable schedules.

If your answer is no: a counterexample idea explaining the insight behind why you think the property does not hold.

Proof/Algorithm details: 20 points for

If your answer is yes: details of the algorithm that for any input, computes a pair of stable schedules and an argument as to why your algorithm will always output a pair of stable schedules for every input.

o If your answer is no: a complete description of a counterexample and a complete proof for why the given counter example does not have any stable schedule.

#### ! Note

If you do not have separated out proof/algorithm idea and proof/algorithm details for part (b), you will get a zero (0) irrespective of the technical correctness of your solution.

## They are repeated on Autolab

### Homework 1, Question 1(a)

#### Collaboration

You can collaborate on this question with up to two (2) more CSE 331 students. However, you cannot work with someone else outside of your group for the other questions on HW 1.

#### Submit part (a) and (b) separately for Q1

You need to submit two (2) PDF files for Q1 to Autolab: one for part (a) and one for part (b). While you can assume part (a) as a given for part (b), to get credit for part (a) you have to submit your solution for part (a) separately from part (b).

Make sure you submit the correct PDF to the correct submission link on Autolab. If you do not (e.g. if you submit your Q1(a) PDF to Q1(b) or any of Q2(a) or Q2(b)), then you will lose ALL points.

We recommend that you typeset your solution but we will accept scans of handwritten solution -- you have to make sure that the scan is legible.

### PDF only please

If Autolab cannot display your file, (irrespective of the reason) then you will get a zero (0) on the entire question.

Autolab might not be able to display files in formats other than PDF (e.g. Word cannot be displayed). Note that Autolab will "accept" your submission even if you submit non-PDF file, so it is YOUR responsibility to make sure you submit in the correct format.

Also the file size has to be at most 3MB.

#### Sources and Collaborators

By clicking the check mark below, you confirm that you have listed your source(s) in your submitted PDF. (if you clid not use any sources say none. Not stating your



u confirm that you have explicitly stated your source(s) in your submission

By clicking the check mark below, you confirm that you have listed your collaborator(s) in your submitted PDF. (If you did not collaborate with anyone say none for person or stating your collaborator(s) explicitly will result in loss of all points.)

ou confirm that you have explicitly stated your collaborator(s) in your submission

### Submitting your PDF

Upload your PDF submission here Browse... No file selected.

#### Acknowledgment of CSE 331 instructions

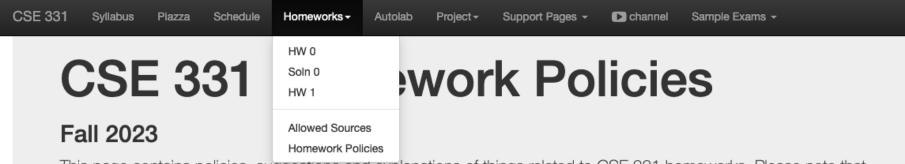
By clicking the check mark below, you confirm that you have read and understood the instructions in HW 1 [as well as the CSE 331 homework policies]. Note that not

following the instructions could result you getting a ZERO (0) on the entire problem even if your actual solution is technically correct (After Clicking this check box you can at later claim that you missed reading an instruction.)

You confirm that you have read and understood the instructions in HW 1 (as well as the CSE 331 homework policies)

I affirm that I have complied with this course's academic integrity policy as defined in the syllabus.

# Review the HW policy doc!



This page contains policies, suggestions and explanations of things related to CSE 331 homeworks. Please note that not following some of these policies can lead to a **letter grade reduction or an F** in the course and not following some could lead to you getting a zero on your homework submission.

#### **Please Note**

It is your responsibility to make sure you read and understand the contents of this document. If you have any questions, please contact the instructor. Or better yet, make a post on Piazza C.

### Overview

On this page, you can find more details on:

- 1. Source and Collaboration policy (or how not to get an F in this course);
- 2. Preparing your homework submissions (or how not to get a zero on a question);
- 3. Grading details (or what to expect on how your homework submissions will be graded);
- 4. Other helpful tips (or how to do better on the homeworks and in the course).

# HW 1 (pre)post-mortem

#### note @97 💿 ★ 🔓 -

stop following 83 views

Actions -

### (Advance view of) post-mortem on Homework 1

The post below is from Fall 2019 that I posted after HW1 was due but I figured I should post it a bit earlier this time in case it is helpful to some of you as y'all work on your HW 1 submissions.

-----

Of course this would depend pretty much on you as an individual but here are some questions, in no particular order, for y'all to ponder on (with some of our comments in *italics*):

- Did you start early enough?
  - We recommend that you start working on the homework on Wednesday immediately after the homework is handed out itself. And distribute your hours over the week rather than wait to start till Monday (or gasp! Tuesday).
- Did you go to the recitations AND read the recitation notes?
  - Both of them help you a lot towards answering Q1(a) and Q2(a) so they are highly recommended.
- · Did you work on the questions in correct order?
  - We have the current order based on what we think is most beneficial to you. In particular, we want y'all to focus more on the proof based questions, which is why they come before the programming question. But perhaps a different order would work better for you?
- Did you get help when you got stuck?
  - · If you were stuck at a problem for a long time did you ask for help on piazza? Did you go to one of the office hours?
- · Did you work on all the problems alone?
  - While working on all the problem by yourself will be good for you in the long run (since you are developing your proofs/algorithms skills), in the interest of time we
    recommend that you at least collaborate on Q2 (b).
- If you submitted HW 0), did you get enough feedback?

# Questions/Comments?



# Gale-Shapley Algorithm

Intially all men and women are free

While there exists a free woman who can propose

```
Let w be such a woman and m be the best man she has not proposed to

w proposes to m

If m is free

(m,w) get engaged

Else (m,w') are engaged

If m prefers w' to w

w remains free

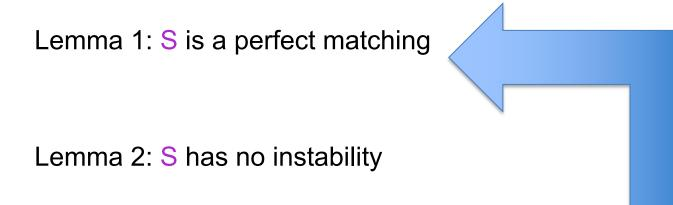
Else

(m,w) get engaged and w' is free
```

Output the engaged pairs as the final output

## The Lemmas

Lemma 0: The GS algorithm has at most n<sup>2</sup> iterations



Lemma 3: If at the end of an iteration, w is free then w has not proposed to ALL men

# Proof Details of Lemma 0

# Gale Shapley algorithm terminates

This page collects material from Fall 17 incarnation of CSE 331, where we proof details for the claim that the Gale-Shapley algorithm terminates in  $O(n^2)$  iterations.

### Where does the textbook talk about this?

Section 1.1 in the textbook has the argument (though not in as much detail as below).

### Fall 2017 material

Here is the lecture video (it starts from the part where we d the proof details):



# Proof technique de jour Proof by contradiction



Source: 4simpsons.wordpress.com

## Two obervations

**Obs 1**: Once m is engaged he keeps getting engaged to "better" women

**Obs 2**: If w proposes to m' first and then to m (or never proposes to m) then she prefers m' to m

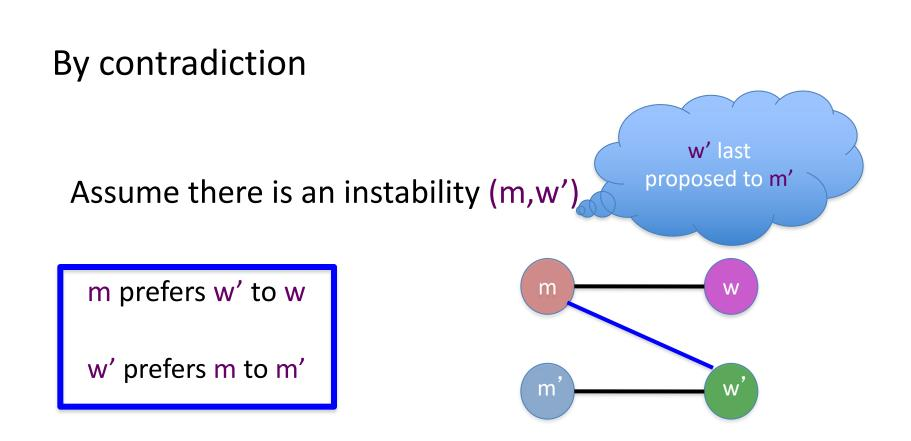
# Questions/Comments?



## Proof of Lemma 3 on the board...



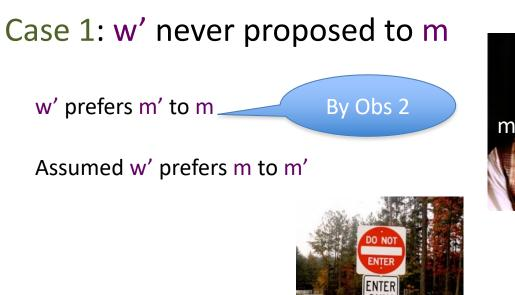
## Proof of Lemma 2




# **Contradiction by Case Analysis**

Depending on whether w' had proposed to m or not

Source: 4simpsons.wordpress.com









# Case 2: w' had proposed to m

Case 2.1: m had accepted w' proposal

m is finally engaged to w

Thus, m prefers w to w'



4simpsons.wordpress.com







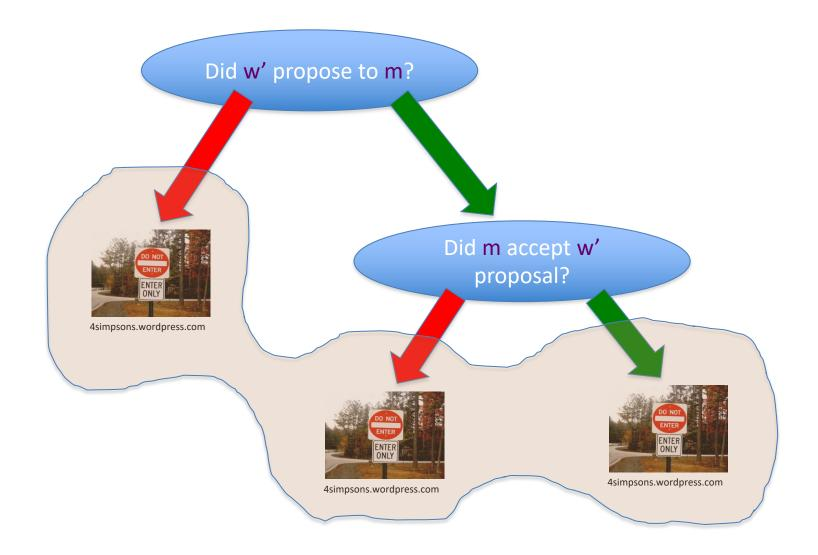
### By Obs 1

Case 2.2: m had rejected w' proposal

m was engaged to w'' (prefers w'<u>to w'</u>) By Algo def m is finally engaged to w (prefers w to w'') By Obs 1 m prefers w to w'

4simpsons.wordpress.com

# Overall structure of case analysis



# Questions?

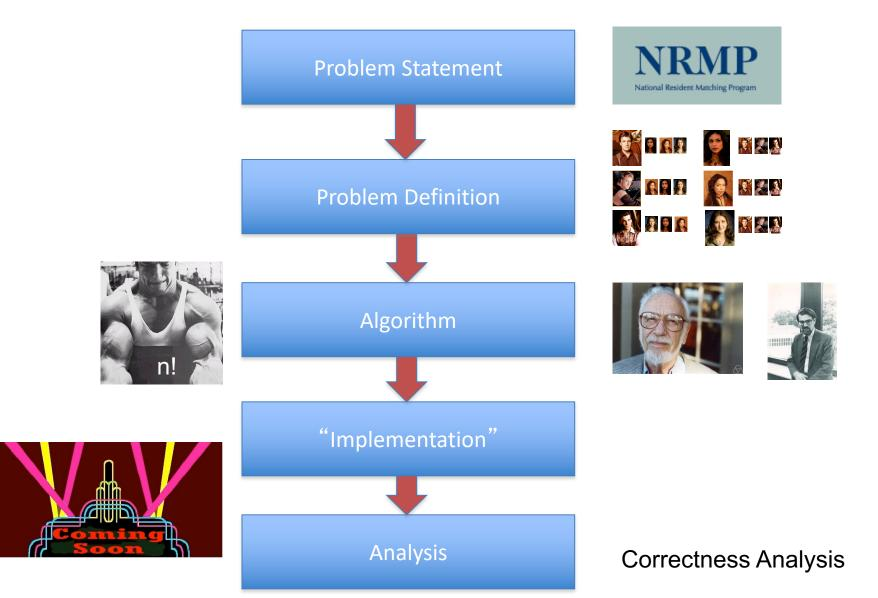


## Extensions

### Fairness of the GS algorithm

### Different executions of the GS algorithm

# Main Steps in Algorithm Design

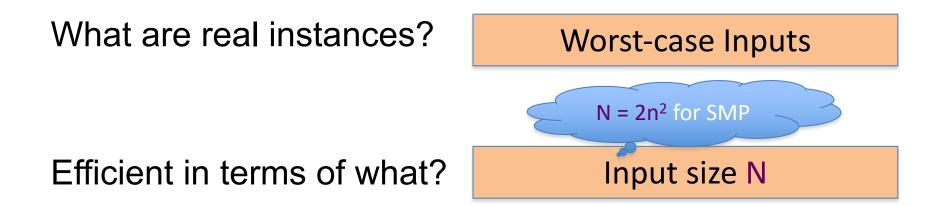


# **Definition of Efficiency**


An algorithm is efficient if, when implemented, it runs quickly on real instances

Implemented where?





# **Definition-II**



Analytically better than brute force

### How much better? By a factor of 2?

# **Definition-III**

Should scale with input size

If N increases by a constant factor, so should the measure



Polynomial running time

At most c·N<sup>d</sup> steps (c>0, d>0 absolute constants)

Step: "primitive computational step"

## More on polynomial time

### Problem centric tractability

Can talk about problems that are not efficient!